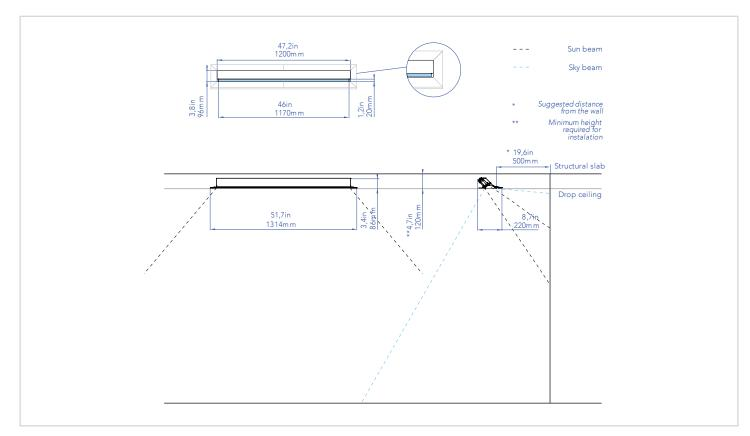


CoeLux Sky Line Smart Sky, trimless

Order Code Master Version: Order Code Slave Version: SKYLINE-SS-M-A-01-CE / SKYLINE-SS-M-A-01-UL SKYLINE-SS-S-A-01-CE / SKYLINE-SS-S-A-01-UL



MECHANICAL FEATURES

Device dimensions:	1200 x 96 x h86 mm 47.2 x 3.8 x h3.4 in	Sky-light size:	1170 x 30 mm 46.0 x 1.2 in
Necessary space for installation largest volume including device, assembled frame, fixing kit):	1314 x 220 x h120 mm 51.7 x 8.7 x h4.7 in	Weight:	6 kg 13.2 lb
Fixing kit	Outercase in aluminium to be ordered separately and mandatory for the installation. Single fixtures, or fixtures installed at the extreme positions of a continuous line require one HEAD outercase (Order code:		

SKYLINE-OC-HEAD), whereas fixtures within the line require one MIDDLE outercase (Order code: SKYLINE-OC-MIDDLE). Outercase dimensions and weight: $1310 \times 210 \times h8 \text{ mm} / 51.6 \times 8.3 \times h0.3 \text{ in} = 1.5 \text{ kg} / 3.3 \text{ lb}$

ELECTRICAL FEATURES		FRAME	
Type of source:	LED	Material and Visible dimensions:	Not visible.
Light output control:	Dimmable by DALI or 0-10V	Weight:	N.A.
Light output range:	<5-100%	Finishing:	White Matte, RAL 9010
Power input:	1 channel at 24 V DC		
Max power consumption:	65 W		
Typical power consumption:	65 W		
Electrical rating	EU Class II		
	Smart Sky Driver embedded.		
Power supply units and drivers:	Power supply to be ordered separately:		
	- 27-00020-01 - Power Supply 75W - Mean Well XLG-75-24-A.		

CoeLux technical sheets and 3D files can be downloaded directly from our website www.coelux.com

The products here presented are covered by patents and patent applications.

Details available at www.coelux.com/en/patents/index CoeLux reserves the right to carry out variations to technical details.



CoeLux Sky Line Smart Sky, trimless

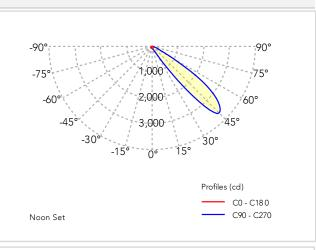
Order Code Master Version: Order Code Slave Version: SKYLINE-SS-M-A-01-CE / SKYLINE-SS-M-A-01-UL SKYLINE-SS-S-A-01-CE / SKYLINE-SS-S-A-01-UL

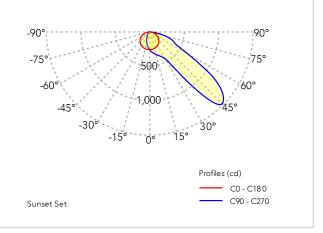
DESCRIPTION

CoeLux Sky Line is a linear recessed ceiling system that artificially reproduces natural light from the sky and the sun. It includes a LED light source, optical components and a CoeLux Smart Sky panel, all housed in a metal structure. The system is modular, with units of 1200-mm length that can be combined to achieve long installations. It is designed to illuminate walls with a realistic reproduction of natural light. Beam direction: 45°. Appearance of the sun: not visible. Installation: wall washer only, with trimless finishing. It may also be mounted on normally inflammable surfaces. Inspection hatch: not required; it is recommended to position the power supply unit remotely.

CERTIFICATIONS	
Certifications:	CE, CB, UL ongoing
Certification code:	Coelux Skyline SS
Warranty:	2 years

PHOTOMETRIC CURVES





OPTICAL FEATURS

Total Light Output:	1810 lm (noon) - 1430 lm (sunset)
Lumen maintenance(L90B10):	> 50000 h
LED CRI (Ra)	92
CCT of transmitted beam (noon):	5700 K
CCT of the Sky (noon):	> 10000 K
CCT of transmitted beam (sunset):	3900 K
CCT of the Sky (sunset):	8700 K
Photometric diagram (simulated	Available
.ies .ldt file, without frame):	
Beam angle:	45°
Divergence-FWHM (H/V)(without	80°/22°
frames, refer to photometric curves):	
Sun appearance:	Not visible, perceived by the projection on
	the wall
Sky appearance:	Not visible, perceived by the projection on
	the wall
Melanopic Ratio (Sky):	1.39 (noon) - 1.21 (sunset)
Melanopic Ratio (Sun):	0.98 (noon) - 0.62 (sunset)

OPERATING CONDITIONS

Min/max operating temperature:	-10 / 40 °C
Max operating relative humidity (no	95%
condensing):	
IP grade:	IP 40
SHIPPING INFORMATION	
- 1 cardboard box: 1300 x 205 x h165 mm / 51.2 x 8.1 x h6.5 in 6.6 kg / 4.5 lb	

NOTES

ACCESSORIES	NOTES
- 75-00062-01: CBU-A2D - Casambi wireless control unit configured for CoeLux	1) Please note that there are four Order codes for this product. Select the Order
Sky Line Smart Sky DALI	code that best suits your needs:
- 75-00057-01: Casambi Xpress - Casambi wireless Keypad user interface - White	SKYLINE-SS-M-A-01-CE/ SKYLINE-SS-M-A-01-UL (Master) and SKYLINE-SS-S-
- 75-00058-01: Casambi Xpress - Casambi wireless Keypad user interface - Black	A-01-CE/ SKYLINE-SS-S-A-01-UL (Slave).
	2) In-line arrays of fixtures require at least one Master (M) and maximum 2 Slaves
	(S) per each master
	3) Outercase in aluminium to be ordered separately. For in-line installations of N
	consecutive fixtures, please include: SKYLINE-OC-HEAD (1 piece);

consecutive fixtures, please include: SKYLINE-OC SKYLINE-OC-MIDDLE (N-1 pieces).

4) In order to ensure an easier maintenance, it is suggested to position the power supply unit remotely.

CoeLux technical sheets and 3D files can be downloaded directly from our website www.coelux.com

The products here presented are covered by patents and patent applications.

Details available at www.coelux.com/en/patents/index CoeLux reserves the right to carry out variations to technical details.